# **Pupil Premium Strategy Statement**

This statement details our school's use of pupil premium (and recovery premium for the 2022 to 2023 academic year) funding to help improve the attainment of our disadvantaged pupils.

It outlines our pupil premium strategy, how we intend to spend the funding in this academic year and the effect that last year's spending of pupil premium had within our school.

## **School Overview**

Detail	Data
School name	Foreland Fields School
Number of pupils in school	252
Proportion (%) of pupil premium eligible pupils	40%
Academic year/years that our current pupil premium strategy plan covers	2021/2022 to 2024/2025
Date this statement was published	November 2022
Date on which it will be reviewed	July 2023
Statement authorised by	Adrian Mount Headteacher
Pupil premium lead	Adrian Mount
Governor / Trustee lead	Steve Pamphilon

## **Funding Overview**

Detail	Amount
Pupil premium funding allocation this academic year	£108,915
Recovery premium funding allocation this academic year	£10,077.50
Pupil premium funding carried forward from previous years	£56,249
Total budget for this academic year 2022-23	£175,241.50

# Part A: Pupil premium strategy plan

## **Statement of intent**

Our aim is to use pupil premium funding to help us achieve and sustain positive outcomes for disadvantaged pupils.

There are currently 252 pupils on roll from Year R to 14 (September 2022). 57% of pupils on roll have ASD (Autism Spectrum Disorder) as their primary need, 2% Moderate Learning Difficulties (MLD), 2% Physical Difficulty (PD), 13% Profound and Multiple Learning Difficulties (PMLD), 10% Speech Learning and Communication Needs (SLCN), 16% Severe Learning Difficulties (SLD).

At the heart of our approach is high-quality teaching focussed on areas that disadvantaged pupils require it most, communication and interaction, physical development and social and emotional development and helping pupils to access an appropriate needs-led curriculum.

Although our strategy is focused on the needs of disadvantaged pupils, it will benefit all pupils and students in our school where funding is spent on whole-school approaches. Implicit in the intended outcomes detailed below, is the intention that outcomes for non-disadvantaged pupils will be improved alongside progress for their disadvantaged puers.

Our strategy is integral to wider school plans for education recovery, notably:

- To focus on reading, writing and spoken language development for students on our more formal curriculum pathways. Some of these pupils/students have not made expected progress or, in some cases, have regressed due to the lockdown and continual education disruption.
- To support pupils with the most profound physical impairments to regain physical skills that may have regressed.
- To support pupils with their mental health that has been impacted by the pandemic.
- To fund additional Teaching Assistant hours to ensure a high ratio of staff to pupils.
- To support pupils with communication recovery

Our strategy will be driven by the needs and strengths of each young person, based on formal and informal assessments. This will help us to ensure that we offer them the relevant skills and experience they require to be prepared for adulthood.

## Challenges

This details the key challenges to achievement that we have identified among our disadvantaged pupils.

Challenge number	Detail of challenge
1	Many of our pupils/students, particularly those identified as disadvantaged, have difficulties associated with communication/interaction. This can result in issues expressing their needs/wants and can impact on a child's behaviour.
2	Deprivation, crime and unemployment in Thanet are all statistically higher than the England average, with higher proportions of vulnerable populations (source KCC, 2016).
	The relationship between deprivation, disability and disadvantage and lower educational attainment impacts on outcomes in adulthood
3	In many areas, the education, wellbeing and wider development of many of our disadvantaged pupils have been impacted by the pandemic to a greater extent than for other pupils.
	For some, the past couple of years has resulted in them suffering a 'trauma' for which specialist/therapeutic support is required.
4	Re-engagement in learning is a priority for many of our pupils/students, particularly those who did not attend school during the lockdown period and our pupils/students who continue to be affected by disruption to their education.
5	To support pupils with the most profound physical impairments to regain physical skills that may have regressed during the pandemic
6	Targeted support for pupils suffering mental health problems, dealing with difficult life events and, in many cases, behavioural problems.
7	Parental engagement in the school has obviously been impacted by the pandemic plus restrictions on mixing, etc. Parents need to feel supported, particularly those identified as disadvantaged.
	Parents returning to work and/or those required to collect other children from schools across the district require additional support to care for their children outside of school hours.
8	Pupils/students may not have made the progress they would/should have due to lockdown. In some areas pupils may have regressed. in the core Specific 1:1 or group teaching in reading, writing and spoken language.
9	Through pupils/students not being able to mix with peers or the wider community, they may have lost important play skills.

## Intended outcomes

This explains the outcomes we are aiming for **by the end of our current strategy plan**, and how we will measure whether they have been achieved.

Intended outcome	Success criteria
Access to 1:1 targeted support in in the core areas of reading, writing and spoken language.	<ul> <li>Progress made in line with expectations.</li> <li>Any regression is soon identified and progress is made through targeted support.</li> </ul>
Facilitated socialisation and improved music skills. Improvements in social interaction, e.g. turn-taking / listening and responding to another person. Improvements in reading and mathematical achievement.	<ul> <li>Achieving personal learning intentions.</li> <li>Increased socialisation and communication skills.</li> <li>Increased wellbeing and engagement.</li> </ul>
For all pupils requiring and/or benefiting from hydrotherapy to have increased and regular sessions in the hydrotherapy pool with trained staff.	<ul> <li>Increased muscle tone.</li> <li>Increased mobility/movement.</li> <li>Improved health.</li> <li>Meeting targets identified in their PLIMS.</li> <li>Improved communication/interaction.</li> </ul>
Access to trained play therapists.	<ul> <li>A reduction in anxiety.</li> <li>Increase in self-esteem.</li> <li>Change in behaviour and improved relations with family and friends.</li> </ul>
Forest School sessions.	<ul> <li>Greater engagement in learning.</li> <li>Increase in children's self-belief, confidence, learning capacity, enthusiasm, communication and problem solving skills.</li> <li>Improved emotional wellbeing.</li> <li>Improved communication skills.</li> <li>Improved peer interactions</li> </ul>
Increased parental engagement in the school plus access to support – both in- school and external. Access to parent workshops	<ul> <li>Increased confidence in the school (reduced anxiety regarding COVID).</li> <li>Increased communication between the school/home.</li> <li>Increased parental knowledge/support through access to training.</li> </ul>
Pupils with low self-esteem have access to a variety of personalised initiatives so that achievement is in line with that of peers.	<ul> <li>Pupils have 1-1 support to be emotionally ready to engage in learning.</li> </ul>

	-
<ul> <li>Play Leaders – Structure play and work with children to model and encourage play skills</li> <li>Encourage children to learn and develop through play.</li> <li>Build up a child's self-worth by giving a child a sense of his or her own abilities and to feel good about themselves.</li> <li>Encourage the development of skills through the power of play.</li> <li>Encourage the development of skills through the power of play.</li> <li>Provide play experiences and resources to develop language skills, emotions, creativity and social skills.</li> <li>Encourage and nurture imagination and give a child a sense of adventure. Through this, they can learn essential skills such as problem solving, working with others, sharing and much more.</li> </ul>	<ul> <li>Improved social interaction.</li> <li>Improved communication.</li> <li>Improved holistic development.</li> <li>Increased enjoyment.</li> <li>Increased wellbeing.</li> <li>Improved physical development and motor skills.</li> </ul>

## Activity in this academic year

This details how we intend to spend our pupil premium (and recovery premium funding) **this academic year** to address the challenges listed above.

## Teaching (for example, CPD, recruitment and retention)

#### Budgeted cost: £48,000

Activity	Evidence that supports this approach	Challenge number(s) addressed
Communication Lead Practitioner – Provide support and interventions to individuals and small groups plus teacher support.	The relationship between oral language ability and academic success has been well established (Hill, 2012; Resnick and Snow, 2009). In order to maximise students' literacy and learning, teachers need to have solid un- derstandings about oral language and its potential as an educative tool. <b>Oral language</b> involves expressive and re- ceptive skills. <b>Expressive language</b> encompasses the words and actions used to convey mean- ing, including tone, volume, pauses and in- flections.	1, 3, 8

	<b>Receptive language</b> is the understanding of language expressed by others. Expres- sive and receptive oral language are often referred to as 'speaking and listening'.	
Communication assistant time	ESU (English Speaking Union) A controlled research project carried out in 2013 over a seven-month period with children aged 7-9 years has shown that pupils who were given more opportunities to develop their verbal and oral communication skills, on average showed highly significant gains in a nationally standardised test of non- verbal reasoning compared to others who did not have those opportunities We have 2 Teaching Assistants with a strong interest in SLCN who are released from class for half a day each week. They lead intervention groups for pupils using VOCA devices, support 1:1 eye gaze sessions and small groups using laptops to develop confidence with literacy skills.	1, 3, 8
Employing Play Leaders	Ofsted 'The significance of play in allowing children to learn and develop across such a broad range of developmental areas has long been understood. Its fundamental value is recognised in the United Nations Convention on the Rights of the Child <sup>1</sup> and the statutory framework for the Early Years Foundation Stage'.	1, 5, 9

# Targeted academic support (for example, tutoring, one-to-one support structured interventions)

### Budgeted cost: £86,000

Activity	Evidence that supports this approach	Challenge number(s) addressed
1:1/small group sessions with qualified Teachers in areas of Reading, writing, speaking and listening	<ul> <li>Individual and unique learning experience.</li> <li>One-on-one attention.</li> <li>Improves attitude towards learning and school.</li> <li>Improves self-esteem and confidence.</li> </ul>	8
1:1 / small group Music Therapy Sessions	<ul> <li>Develop and facilitate communication skills</li> <li>Increased in dependence</li> <li>Improve self-confidence</li> <li>Improve communication and attention skills.</li> </ul>	1
Speech and Language Therapist	<ul> <li>Working with individual pupils on speech sound production.</li> <li>Support the development of more targeted Speech and Language support across the school.</li> <li>SaLT's specialist input will help us to build communication opportunities within each of our curriculum pathways and provide specific assessment and intervention opportunities to improve pupil outcomes. This provision is in addition to that offered by our local NHS Speech therapists. Building the SLCN team within school will enable us to develop provision across all strands including parent support, staff development and ultimately, improving outcomes for all of our pupils and students.</li> </ul>	1, 8

# Wider strategies (for example, related to attendance, behaviour, wellbeing)

## Budgeted cost: £41,000

Activity	Evidence that supports this approach	Challenge number(s) addressed
On-site Play Therapist	Reduced anxiety about traumatic events. Improved confidence and a sense of com- petence. Better able to form healthy bonds in rela- tionships. Improved ability to trust themselves and others.	6
Additional supported Hydrotherapy sessions	Enhanced creativity and playfulness. The warmth of the water has an effect on muscle tone. floating in the water assists in the move- ment of joints Water pressure and the movement of the child or young person through the water helps to reduce residual lung capacity. This enables more efficient lung function and re- duces the risk of chest infections develop- ing. Opportunities for communication/interac- tion between adult and child.	5
Access to Forest School	The New Economics Foundation (NEF) evaluation of Forest Schools suggests that they make a difference in the following ways: <b>Confidence:</b> children had the freedom, time and space to learn and demonstrate independence <b>Social skills:</b> children gained increased awareness of the consequences of their actions on peers through team activities such as sharing tools and participating in play <b>Communication:</b> language development was prompted by the children's sensory experiences <b>Motivation:</b> the woodland tended to fasci- nate the children and they developed a keenness to participate and the ability to concentrate over longer periods of time <b>Physical skills:</b> these improvements were characterised by the development of physi- cal stamina and gross and fine motor skills	1, 2, 5, 9

	1	I
Family Support –	Knowledge and understanding: the chil- dren developed an interest in the natural surroundings and respect for the environ- ment. Identify appropriate community resources	7
Provided by Family Liaison Officer	for families Improved communication between parents and school Provide appropriate training for parents, e.g. Mental Capacity Act training.	,
Access to after-school clubs	NatCen Social Research, Newcastle University and ASK Research – analysed information on more than 6,400 children in England taking part in the Millennium Cohort Study, which has been following children born in 2000-01 from birth. They defined disadvantaged children as those whose family income was below the poverty line - that is below 60% of the average household income. The study, funded by the Nuffield Foundation, found taking part in activities after the formal school day could play a role in closing the attainment gap between children from economically disadvantaged backgrounds and those with more family resources. The report says: "Compared with disadvantaged children who did not attend after-school club at the age of 11, those who attended after-school club one or two days per week had made significantly more progress than predicted.	1, 2, 5, 9
Wrap-around care	89% of schools stated that the main ad- vantage of offering wraparound provision is that it facilitates working parents. <u>https://www.employersforchild-</u> <u>care.org/app/uploads/2016/10/Wrapa-</u> <u>round-Childcare-in-Primary-Schools-Re-</u> <u>port.pdf</u>	2, 7, 9

# Total budgeted cost: £175,000

# Part B: Review of outcomes in the previous academic year

## Pupil premium strategy outcomes

This details the impact that our pupil premium activity had on pupils in the 2021 to 2022 academic year.

School-Led Tutor Funding	£13,897 To be recovered
Art Therapy / Counselling	
Pupils/students requiring intervention. Improved emotional wellbeing	
of pupils through access to trained counsellor. Increased engagement	
in learning.	£2,080
Teacher Support/Catch-Up	
Individual/small group literacy and numeracy intervention.	
	£1,591
Psychology Support	£3,000
1:1 Teacher Support (Including Communication/ music)	
1:1 small group/teacher support. Communication intervention. Use of	
communication devices including Eye Gaze Technology.	
Group/individual music based activities. Facilitated socialisation and	
improved music skills. Improvements in social interaction, e.g. turn-	
taking / listening and responding to another person. Improvements in	
reading and mathematical achievement.	£50,573
Higher Level Teaching Assistant 1:1 Support (Including Play	
Leaders)	
1:1/small group support often linked to specific educational and social	
outcomes. Play leaders across the school. Increased enrichment	
opportunities. Resources to encourage participation, engagement,	
joint attention, communication and appropriate behaviour.	£1,477
Family Liaison Officer (% of Wage)	
Additional support for parents and pupils/students. Home visits.	
Increased engagement with the school. Improved attendance.	
Particularly important and effective during lockdown period.	£7,347
Teaching Assistant	
Access to 1:1 targeted support in in the core areas of reading, writing	
and spoken language	£17,976
Wrap Around Care	£1,405
Behaviour Software plus Intervention	
Improved behaviour support, key staff trained to support pupils with	
complex learning needs.	£3,470
Total Expenditure	101,411
Total Received	£157,660
Rollover	£56,249

#### Impact of specific intervention programmes

#### Pupil Premium 2021/22

Pupils Premium 2020/21 priorities were to ensure the best support was in place for maximising progress for the most vulnerable pupils in addition to our core provision. As a school, we have a responsibility to use this funding to "narrow the gap" for this specific cohort of pupils.

### **EYFS** Pathway

There are 27 pupils in KS1 following the EYFS Pathway

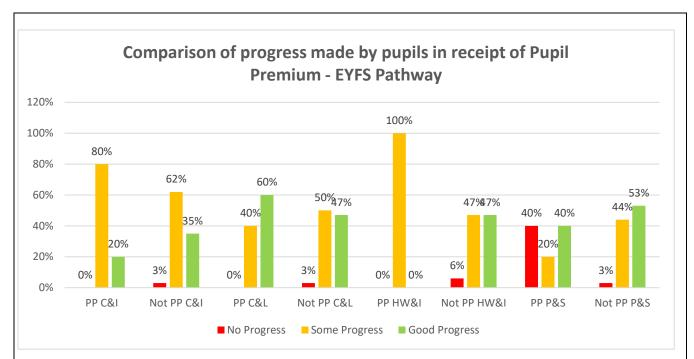
There are 5 pupils in Year R and Key Stage 1 in receipt of Pupil Premium. We are working towards "narrowing the gap" in the following areas:

- Communication and interaction
- Cognition and Learning
- Health, Wellbeing and Independence
- Physical and Sensory Development

#### Comparison of Pupil Premium Pupils on the EYFS' Pathway

no progress (N), some progress (S), or good progress (G)

Pupil Premium 5 pupils	Communication & Interaction		Cognition & Learning			Health, Well- being & Independence			Physical & Sensory Development			
PP (Number)	N	S	G	N	S	G	N	S	G	N	S	G
5 pupils	0	4	1	0	2	3	0	5	0	2	1	2
Not PP (Number)	N	S	G	N	S	G	N	S	G	N	S	G
34 pupils	1	21	12	1	17	16	2	16	16	1	15	18
PP (%)	Ν	S	G	N	S	G	N	S	G	N	S	G
	0	80	20	0	40	60	0	100	0	40	20	40
Not PP (%)	Ν	S	G	N	S	G	N	S	G	N	S	G
	3	62	35	3	50	47	6	47	47	3	44	53



## **EYFS Summary:**

Pupils in receipt of Pupil Premium following the EYFS Pathway made similar rates of progress as their peers in all areas apart from Physical Development (60% of PP pupils made progress in Physical Development compared with 97% of pupils not in receipt of Pupil Premium).

## Explorers' Pathway

There are 19 pupils and students following the Explorers' Pathway from Year R to Year 14.

There are 5 pupils in receipt of Pupil Premium.

Each pupil has aspirational goals agreed with class teams, families, outside agencies and the pupil where appropriate. These are set out in their Education/Health Care Provision Plans and their Personal Learning Intention Maps. We are working towards "narrowing the gap" in the following areas:

- Communication and Interaction
- Cognition and Learning
- Social Emotional and Mental Health
- Physical Development

•	to progress (N), some progress (S), or good progress (G)											
Pupil Premium	Communication & Interaction		Cognition & Learning		Health, Well-being & Independence			Physical & Sensory Development				
PP (Number)	N	S	G	N	S	G	Ν	S	G	Ν	S	G
5 pupils	0	1	4	0	4	1	0	0	5	0	1	4
Not PP (Number)	N	S	G	N	S	G	N	S	G	N	S	G
14 pupils	3	4	7	4	6	4	1	7	6	3	4	7
PP(%)	N	S	G	N	S	G	Ν	S	G	Ν	S	G
	0%	20%	80%	0%	80%	20%	0%	0%	100%	0%	20%	80%
Not PP (%)	N	S	G	N	S	G	N	S	G	N	S	G
	21%	29%	50%	29%	43%	29%	7%	50%	43%	21%	29%	50%

Comparison of Pupil Premium Pupils on the Explorers' Pathway

#### Comparison of progress made by pupils in receipt of Pupil **Premium - Explorers' Pathway** 120% 100% 100% 80% 80% 80% 80% 60% 50% 50% 50% 43% 43% 40% 29% 29% 29% 29% 20% 21% 20% 21% 20% 20% 7% 0% 0% 0%0% 0% 0% PP C&I PP HW&I PP P&S Not PP C&I PP C&L Not PP HW&I Not PP P&S Not PP C&L ■ No Progress ■ Some Progress ■ Good Progress

## Explorers' Summary

A higher percentage of pupils who are in receipt of Pupil Premium are making progress than those who are not

## Discoverers' Pathway

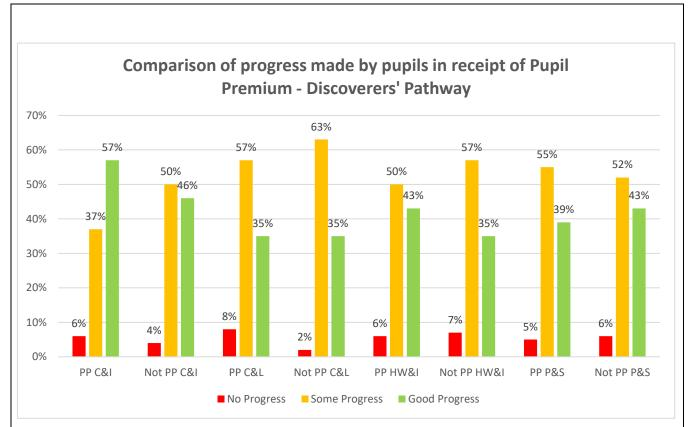
There are 114 pupils and students on the Discoverers' Pathway from Year 3 to 14.

60 Pupils are in receipt of Pupil Premium funding.

## Comparison of Pupil Premium Pupils on the Discoverers' Pathway

no progress (N), some progress (S), or good progress (G)

Pupil Premium 60 pupils	Communication & Interaction		-	Cognition & Learning			Health, Well-being & Independence			Physical & Sensory Development (PP – 58 pupils)		
PP (Number)	N	S	G	N	S	G	N	S	G	N	S	G
60 pupils	4	22	34	5	34	21	4	30	26	3	32	23
Not PP (Number)	N	S	G	Ν	S	G	N	S	G	N	S	G
54 pupils	2	27	25	1	34	19	4	31	19	3	28	23
PP (%)	Ν	S	G	N	S	G	N	S	G	Ν	S	G
	6	37	57	8	57	35	6	50	43	5	55	39
Not PP (%)	N	S	G	N	S	G	N	S	G	Ν	S	G
	4	50	46	2	63	35	7	57	35	6	52	43



#### **Discoverers' Summary:**

Pupils in receipt of Pupil Premium were assessed as making similar progress to pupils who are not in receipt of Pupil Premium

## **Pioneers' Pathway**

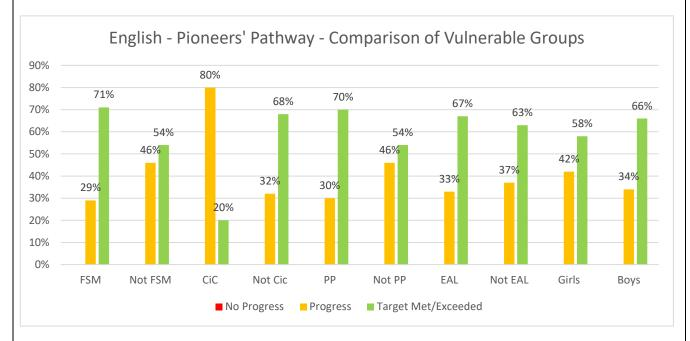
There are 57 pupils in Key Stages 2-5 following the Pioneers' Pathway

There are 28 pupils in receipt of Pupil Premium

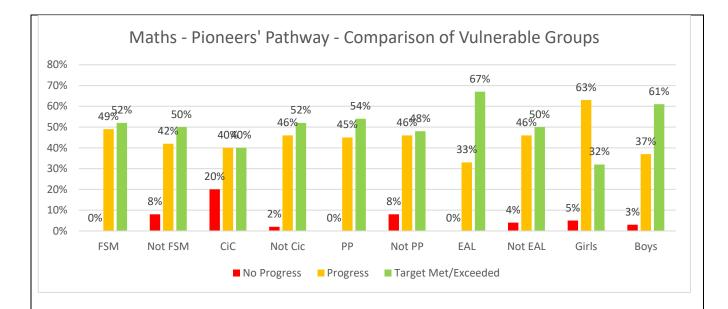
Pupils follow a subject based curriculum. We are working towards "narrowing the gap" in the following areas:

- English
- Maths
- PE

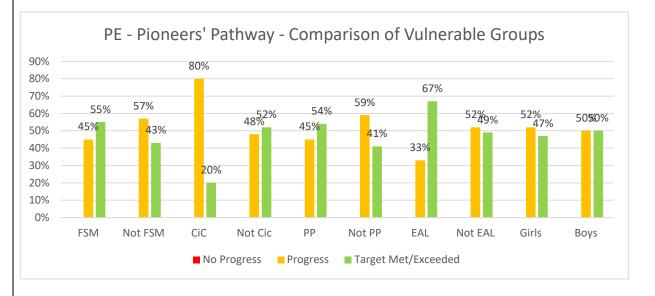
English	No Progress	Some Progress	Good Progress	Target Met	Target Exceeded
Pupil Premium (PP)	0 (0%)	7 (21%)	3 (9%)	19 (58%)	4 (12%)
33 pupils					
Not PP	0 (0%)	10 (42%)	1 (4%)	11 (46%)	2 (8%)
24 pupils					



Maths	No Progress	Some Progress	Good Progress	Target Met	Target Exceeded
Pupil Premium (PP)	0 (0%)	8 (24%)	7 (21%)	13 (39%)	5 (15%)
33 pupils					
Not PP	2 (8%)	5 (21%)	6 (25%)	10 (42%)	1 (4%)
24 pupils					



PE	No Progress	Some Progress	Good Progress	Target Met	Target Exceeded
Pupil Premium (PP) 33 pupils	0 (0%)	11 (33%)	4 (12%)	17 (52%)	1 (2%)
Not PP 24 pupils	0 (0%)	10 (42%)	4 (17%)	8 (33%)	2 (8%)



#### Pioneers' Summary:

Pioneer pupils in receipt of Pupil Premium funding are making similar rates of progress when compared to their peers, apart from Children in Care, where less pupils across all subjects are either meeting or exceeding their targets. There are however only 3-5 pupils within the Children in Care group.

# Externally provided programmes

Programme	Provider
None	

# Service pupil premium funding (optional)

Measure	Details
How did you spend your service pupil premium allocation last academic year?	The school did not receive any funding for service pupils.
What was the impact of that spending on service pupil premium eligible pupils?	N/A